



金朝陽集團有限公司 SOUNDWILL HOLDINGS LIMITED Stock Code: 878.HK

2018 Annual Results

* For identification purpose only



Disclaimer



This presentation has been prepared by **Soundwill Holdings Limited** (the "Company") solely for information purposes and does not constitute an offer, recommendation or invitation to subscribe for or purchase any securities and nothing contained herein shall form the basis of any contract or commitment whatsoever.

The information contained in this presentation has been taken from sources deemed reliable by the Company. However, no representation or warranty (express or implied) is given as to the accuracy or completeness of the information contained herein and none of the Company and/or its affiliated companies and/or their respective employees and/or agents accepts any responsibility or liability as to, or in relation to, the accuracy or completeness of the information contained in this presentation or as to any information contained in this presentation remaining unchanged after the issue thereof.

This document may contain statements that constitute "forward-looking statements", including, but not limited to, statements relating to the implementation of strategic initiatives, and other statements relating to our future business development and economic performance. While these forward-looking statements represent our judgments and future expectations concerning the development of our business, a number of risks, uncertainties and other statutory requirements may render actual developments and results to differ materially from our expectations.

The Company and/or its affiliated companies and/or their respective employees and/or agents will not assume the liabilities arising from the usage and explanation of the information contained in this document or the actions or claims in respect thereof (including, without limitations to any claim, proceedings, action, losses, expenses, damages or costs).

This document (and the information contained herein) is not for publication or distribution to any person(s) except as permitted by us.

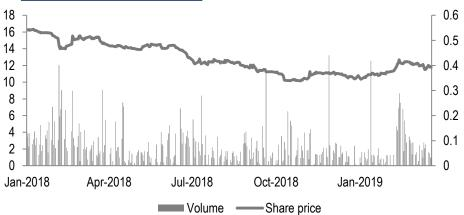
Company Overview



About Soundwill

Stock code	:	878.HK
Listing date	:	March 1997
No. of issued shares (as at 21 Mar 2019)	:	283,308,635 shares
Share price (as at 21 Mar 2019)	:	HK\$ 11.78
Market cap (as at 21 Mar 2019)	:	HK\$3.34 billion

Stock Price Performance



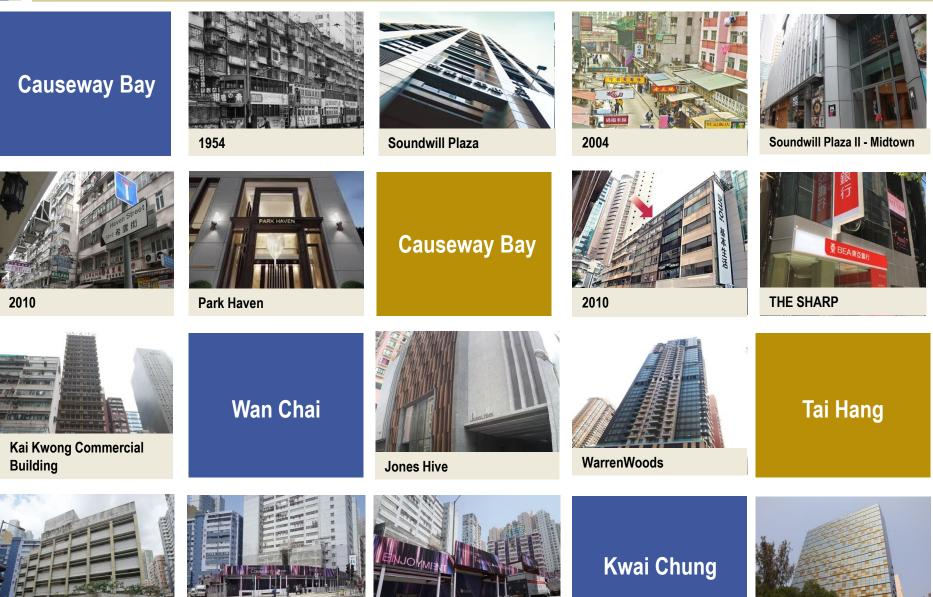
A niche property play in Hong Kong with proven track record in property redevelopment

- Completed more than 100 redevelopment projects since its inception 30 years ago
- Mainly focused on buildings with high potential redevelopment value in Hong Kong
- Actively participated in urban redevelopment









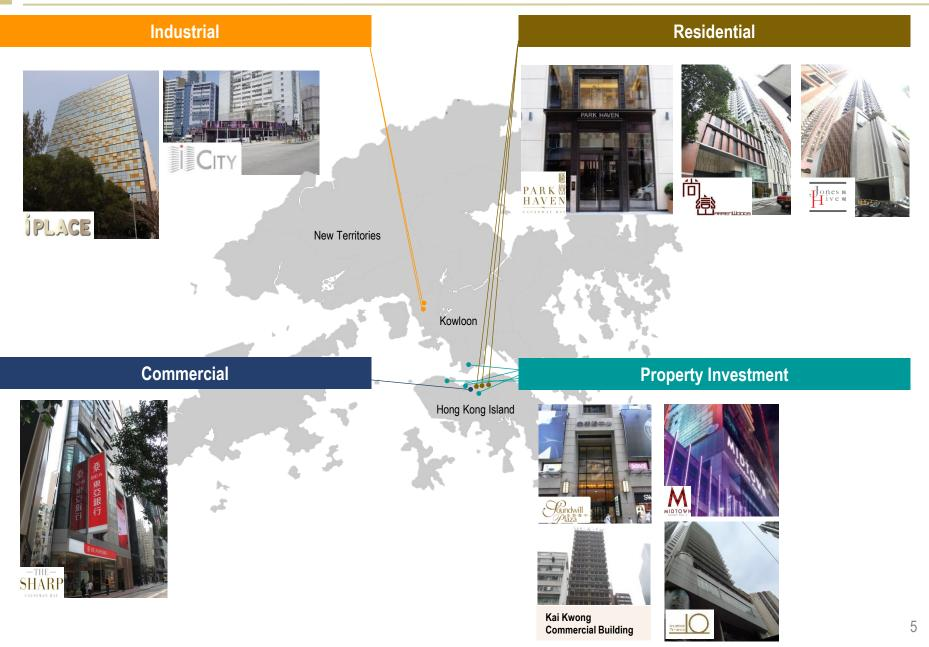
iCITY



iPLACE

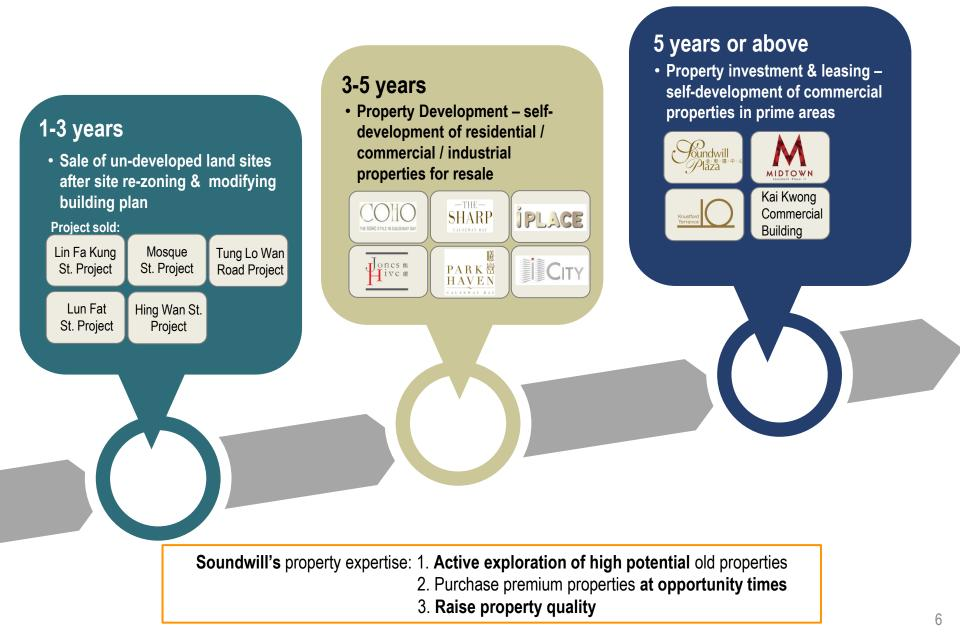
Soundwill's Footprint





Property Redevelopment Strategies

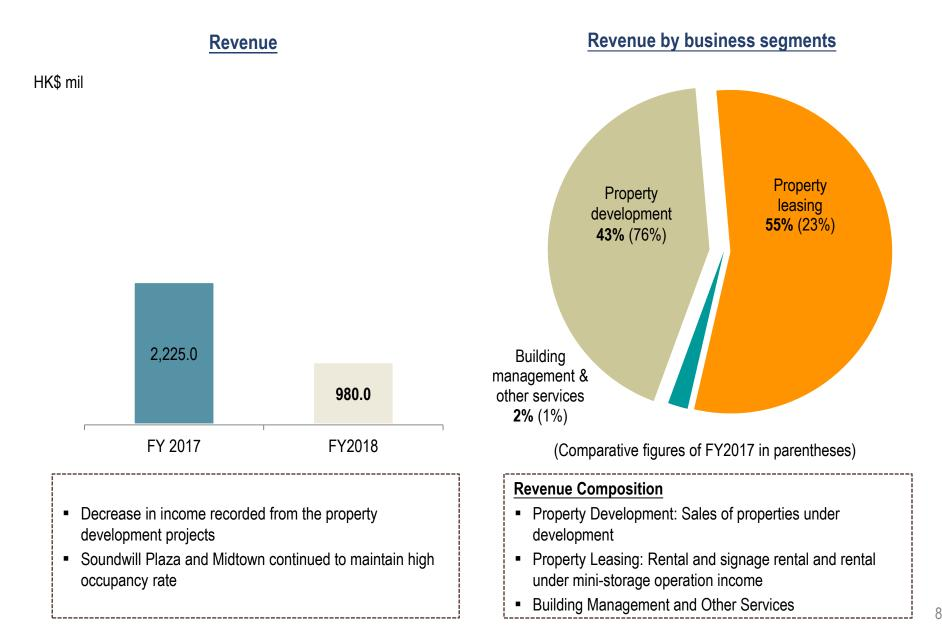






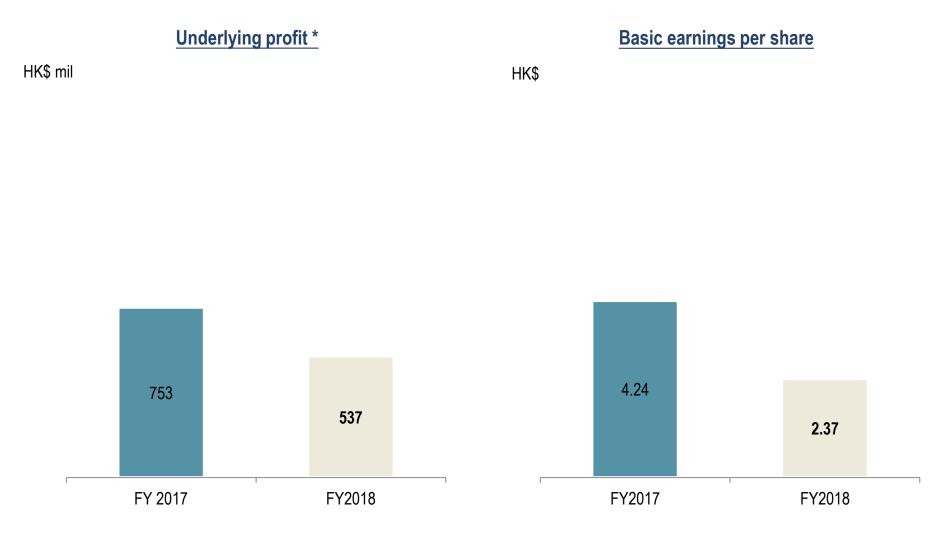
2018 Annual Results Highlights





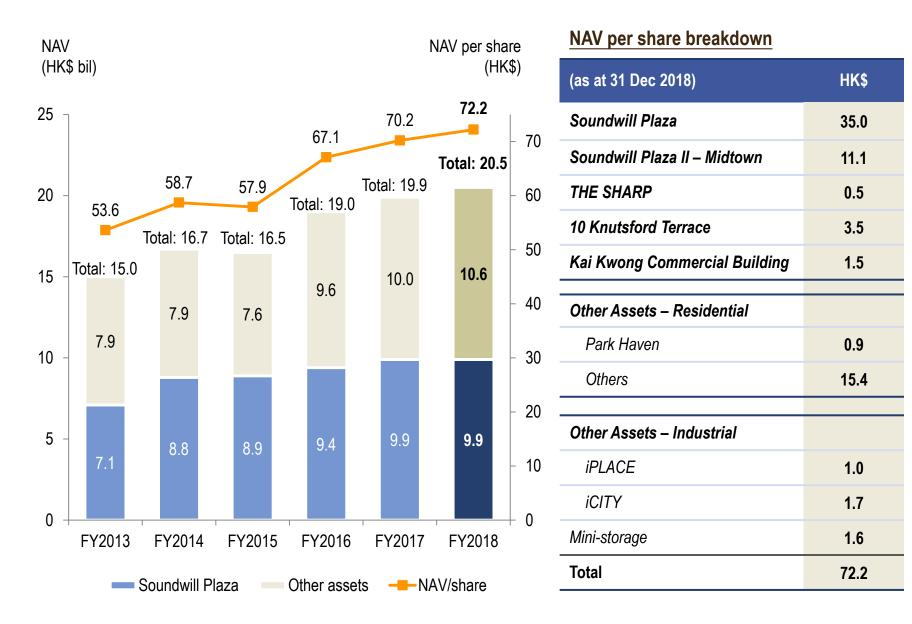






*Exclude net gain/(loss) on fair value adjustments on investment properties and gain/(loss) on disposal of subsidiaries





Balance Sheet Highlights

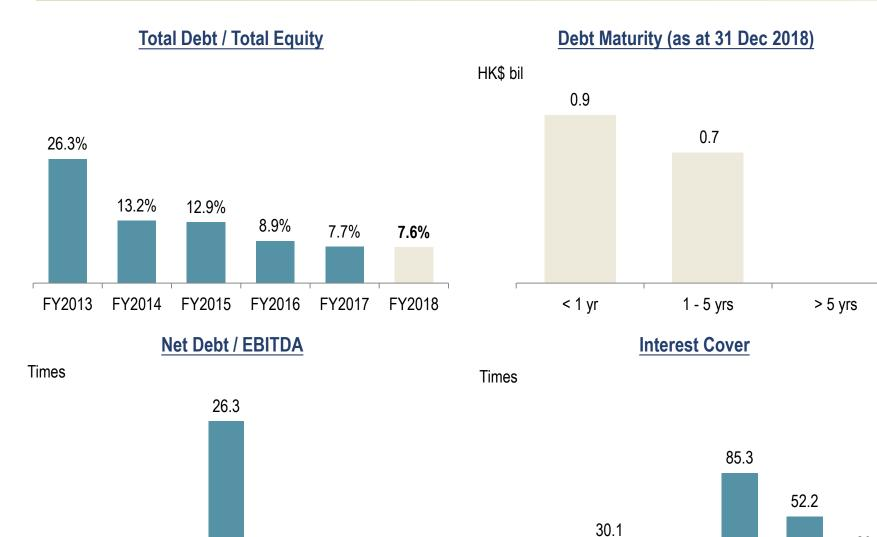
	As at 31 Dec 2017 (HK\$ mil)	As at 31 Dec 2018 (HK\$ mil)	Change
Total assets	22,552	23.124	↑3%
Net assets	19,894	20.456	↑3%
Cash and bank deposit	1,147	761	↑34%
Bank deposit at escrow account and Restricted bank deposits	60	75	↑25%
Total borrowings	1,528	1,563	↑ 2%
Gearing ratio*	8.0%	8%	-
Net of cash gearing ratio [#]	1.9%	3.9%	↑200 p.p.

* Gearing ratio = Total debt / Total equity

[#] Net of cash gearing ratio = (Total borrowings – Cash and bank deposit) / Total equity

Financial Ratios





0.8

0.2

19.0

FY2013



FY2013 FY2014 FY2015 FY2016 FY2017 FY2018

0.03

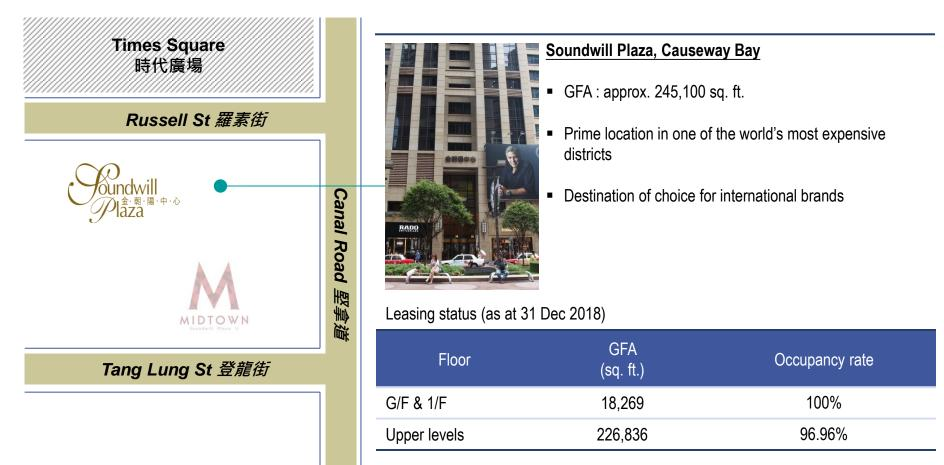
2.5

0.6





Top class rental property in the prime location of Causeway Bay



SWP Current Tenants (as at 31 Dec 2018)







Top class rental property in the prime location of Causeway Bay





Investment Property



10 Knutsford Terrace, Tsim Sha Tsui 諾士佛臺**10**號 GFA: approx.114,000 sq. ft. New leasing specifications Knutsford Floor GFA (sq. ft.) Occupancy rate G/F – 3/F 100% 20,000 4/F – 23/F 94,000 94.3% 95.3% Total 114,000



Floor	GFA (sq. ft.)	Occupancy rate
G/F – 3/F	9,600	75%
4/F – 21/F	23,580	72%
Total	33,000	73%



Investment property



THE SHARP, Causeway Bay

(G/F retail space retained for investment purpose)

- GFA : approx. 5,968 sq. ft.
- New leasing specification

Floor	GFA (sq. ft.)	Occupancy rate
G/F – 2/F Shops 1-3	4,570	100%
G/F Shop A	1,398	100%



Land Bank & Development Timeline





Unified Projects Overview



	Project	Year unified	Project status
A CONTRACTOR OF A CONTRACTOR O	Soundwill Plaza II – Midtown (Tang Lung St.)	2010	For Lease
—THE— SHARP causeway bay	THE SHARP (Sharp St. East & Yiu Wa St.)	2010	Completed in 2016
Jones a live B	Jones Hive 雋琚 (Lai Yin St. & Jones St.)	2013	Completed in 2017



Shareholding / Corporate Structure





No. of issued shares : 283,308,635 shares (as at 21 Mar 2019)

* For identification purpose only